FROM SMART TO SENSELESS:

The Global Impact of 10 Years of Smartphones



CONTENTS

Section 1: Introduction	01
Section 2: The Global Impacts of 10 Years of Smartphones	02
Section 3: Environmental Impacts	03
Section 4: The Costs of a Broken Model	06
Section 5: A New Model—Circular Production	08
Section 6: Smartphone Manufacturer Progress	09
Section 7: What is Meaningful Innovation?	10
Section 8: Conclusion: The Challenge for the Next 10 Years	10
Appendix A	12
Appendix B	12
Citations	13

Author: Elizabeth Jardim

Published February 2017 by Greenpeace Inc.

Suite 300 Washington, D.C. 20001 United States

greenpeace.org

INTRODUCTION

SMARTPHONES HAVE UNDENIABLY CHANGED OUR LIVES AND THE WORLD IN A VERY SHORT AMOUNT OF TIME. JUST 10 YEARS AGO, WE TOOK PICTURES WITH CAMERAS, USED MAPS TO PLAN ROUTES, AND KEPT IN TOUCH WITH SIMPLE TEXT MESSAGES.

Liberated from a confined set of buttons and keyboards, the software powering smartphones suddenly gave our phones completely different functionality or could change languages without any change to the hardware. Separate devices for email, music, and photography are now morphed into a single platform. As wireless data has jumped to broadband speeds in many countries we can get work done on the go, find our way around almost anywhere instantaneously, and stay in touch with loved ones 24/7, no matter where they are.

In 2007, almost no one owned a smartphone. In 2017, they are seemingly everywhere. Globally, among people aged 18-35, nearly 2 in every 3 people own a smartphone.¹

In just 10 years, more than 7 billion smartphones have been produced.

But as smartphones have spread across the world, the rapid churn of devices that is fueling record profits across the technology sector is also causing an ever-widening impact on the planet and the countries where these devices are manufactured. Despite tremendous innovation in the functionality of the phones themselves, product design and supply chain decisions continue to suffer from the same not-so-smart linear manufacturing model and short-term, profit-driven perspective that have plagued the IT sector for years:

- Miners in remote landscapes conduct the life-threatening work of extracting precious metals for these devices; often fueling armed conflict in countries like the Democratic Republic of the Congo and leaving the land destroyed;
- Workers in electronics factories are unknowingly exposed to hazardous chemicals that damage their health;
- Increasing device complexity means greater amounts of energy is required to produce each phone,² which in turns increases demand for coal and other forms of dirty energy in China and other parts of Asia;
- Insufficient product take-back and reuse of materials further contributes to a rapidly growing e-waste stream.

All this for a gadget that the average consumer in the United States uses for just over two years.³

And sadly, the problems with smartphones do not end when a consumer is ready to repair or upgrade their phone. Major smartphone manufacturers are increasingly making product design decisions that take away an individual's ability to replace the battery or add more memory. As a result, all the resources, energy, and human effort expended to make each phone are wasted, if the phone is damaged, needs a new battery, or the user outgrows the storage capacity. This greatly reduces the lifespan of the product and drives demand for new products and maximum profit.

We are calling for a new business model, in which smartphone manufacturers take into account the impacts their popular devices are having on our planet, and the desire of consumers to slow down the rate of phones they go through in a decade. Manufacturers should measure their innovation not by fewer millimeters and more megapixels, but by designing devices to last, by making them easily repairable and upgradeable, and using components and materials that can safely be reused again and again to make new phones.

In 10 short years, smartphones have changed the world, and have fueled massive profits across the sector. But we cannot afford another 10 years of the same model. Now is the time to change the business model and get it right. Will the next decade be the one in which smartphone manufacturers take up this challenge, in which they are truly forward-thinking and set an example for all industries?



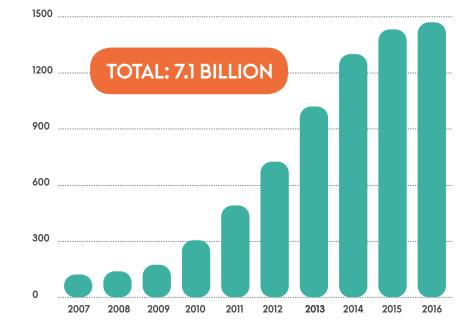
THE GLOBAL IMPACTS OF TEN YEARS OF SMARTPHONES

SINCE 2007, MORE THAN 7 BILLION SMARTPHONES HAVE BEEN PRODUCED.

Starting with the release of Apple's first iPhone, smartphone sales have soared, increasing year after year. In 2007, roughly 120 million smartphone units were sold worldwide. That number climbed to over 1.4 billion in 2016.⁴ By 2020, smartphone subscriptions are expected to hit 6.1 billion, or roughly 70% of the global population.⁵ Among 18 to 35 year olds, smartphone ownership is already 62% globally, and in some countries, such as the United States, Germany, and South Korea, it tops 90%.⁶

While part of the increasing rate of smartphone sales is caused by first-time buyers, 78% is estimated to be attributed to existing smartphone consumers replacing their phones. In the United States, the average replacement cycle was just over 2 years, at 26 months. Even though most smartphones still function for far longer than this, roughly two thirds of American consumers are lured in to prematurely upgrading for the latest features. Some phones are even marketed as "free" with a new contract, which makes the effort and expense of repairing the current device seem like a greater obstacle.

Indeed, the current business model for both manufacturers and service providers hinges on the frequent replacement of devices. This model does not take into account the long-term impacts of the production and disposal of all these devices—more than 7 billion since 2007.¹⁰





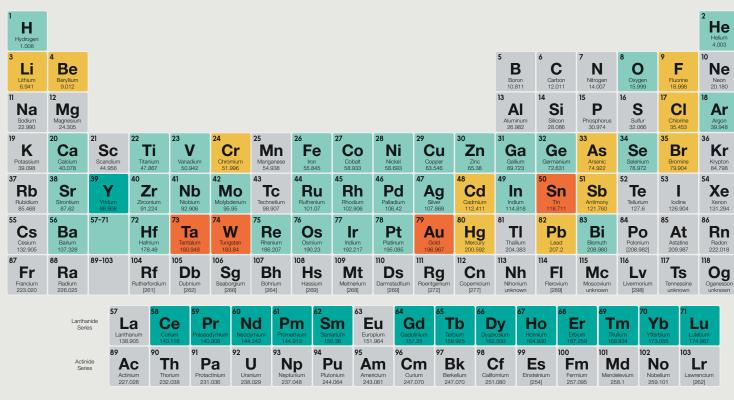
Annual Figures from Gartner and IDC.7

ENVIRONMENTAL IMPACTS

THE SUPPLY CHAIN FOR SMARTPHONES IS LONG AND COMPLEX. GENERALLY SPEAKING, PHONES ARE PREDOMINANTLY MADE UP OF A COMBINATION OF METALS INCLUDING RARE EARTH ELEMENTS, GLASS, AND PLASTIC.

Aluminum, cobalt, and gold are just a few of the more than 60 elements used to make advanced electronics such as smartphones, and they are obtained from mining operations around the world, or in some cases, from recycled materials. Plastic is derived from crude oil, and while some larger electronic devices contain some post-consumer recycled plastic, this is still an emerging practice in smartphones. Integrated circuits, such as memory chips, CPUs, and graphic chips are critical components of smartphones. These are made up of silicon wafers, the making of which requires a great deal of energy and water.¹¹

Periodic Table of Smartphones: Smartphones contain dozens of material inputs, including rare earth elements and conflict minerals (minerals determined to be financing armed conflict in the Democratic Republic of the Congo or an adjoining country).¹²



KEY:



Conflict mineral Commonly used in advanced electronics

SMARTPHONE MATERIALS FOOTPRINT SINCE 2007

Material		Common Use	Content per smartphone (g)	Content in all smartphones made since 2007 (t)
Aluminium	Al	Case	22.18	157,478
Copper	Cu	Wiring	15.12	107,352
Plastics	-	Case	9.53	67,663
Cobalt	Co	Battery	5.38	38,198
Tungsten	W	Vibration	0.44	3,124
Silver	Ag	Solder, PCB	0.31	2,201
Gold	Au	PCB	0.03	213
Neodymium	Nd	Speaker Magnet	0.05	355
Indium	In	Display	0.01	71
Palladium	Pd	PCB	0.01	71
Gallium	Ga	LED-backlights	0.0004	3

This table displays bill of material on an elementary level. As a consequence compounds such as PVC and flame retardants are not addressed. The materials listed are a selection of some of the most common materials used in smartphones. Calculations are based on the Oeko-Institut's figures for a generic phone by mass. ¹³ Actual inputs vary across models and over time. PCB is short for printed circuit board.

While the amount of each element in a single device may seem small, and some inputs like copper are often secondary inputs, the combined impacts of mining and processing these precious materials for 7 billion devices, and counting, is significant. The search for ever increasing amounts of these virgin materials damages the earth and could potentially lead to the depletion of critical inputs, such as indium, which is estimated to have just 14 years of supply remaining based on current rates of extraction levels.¹⁴

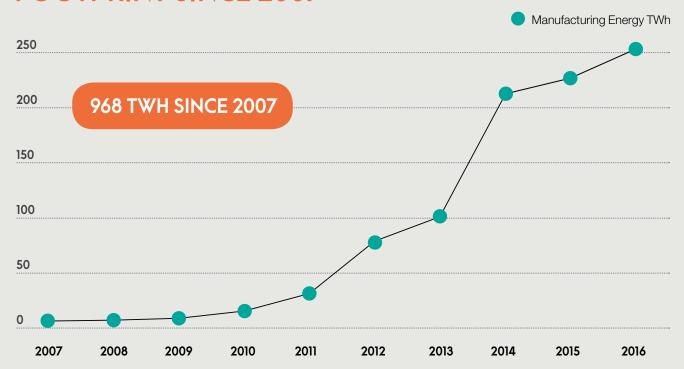
Despite these problems, the majority of the materials used to make smartphones are not recycled at the end of the product's life. In 2014, less than 16% of global e-waste was estimated to be recycled in the formal sector—much of the rest likely went to landfill or incinerators, or was exported¹⁵ where dangerous informal disassembly operations threaten the health of local communities.¹⁶

Even when e-waste is handled by a formal recycler the intricate design of smartphones presents a particular challenge for safe and efficient recycling. Disassembly is difficult by design, including the use of proprietary screws and glued in batteries; therefore, smartphones are often shredded and sent for smelting. Given the small amounts of a wide diversity of materials and substances in small devices, smelting is inefficient, or incapable, at recovering many of the materials, and plastics are consumed in the process.

GALAXY NOTE 7 – 4.3 MILLION MISSED OPPORTUNITIES?

Samsung's Galaxy Note 7 recall should serve as cautionary tale to all smartphone manufacturers-rushed design and production cycles can lead to dangerous and costly mistakes. In response to over 90 reports of the Note 7 overheating or catching fire, ¹⁷ Samsung issued a global recall. After investigating, the company attributed the battery flaws, in part, to accelerated production efforts to outpace competitors. ¹⁸ Despite the \$5.3 billion blunder, the company now has a unique opportunity to save its reputation and lessen its impact on the planet. After removing the faulty batteries, Samsung has 4.3 million opportunities to reuse its devices and support a circular production model. But as of February 2017, the company has not been transparent about its plans to handle the recalled devices.

SMARTPHONE ENERGY FOOTPRINT SINCE 2007



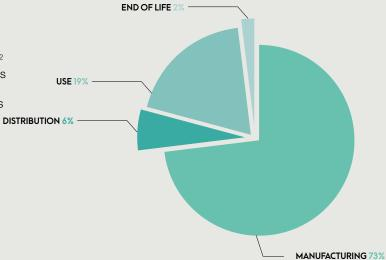
To approximate total manufacturing electricity demand associated with the production of smartphones, data in this chart drawn was from reported product level data from Apple's iPhones (iPhone 3g - iPhone 5s)¹⁹, with maximum memory configuration for 2007-2013, and lifecycle analysis estimates using a Sony Z5 for 2014-2016. Co₂e data as converted to kwh by applying standard global carbon intensity for electricity generation of 528gCo2E/kwh.

Electronics manufacturing is highly energy intensive and its energy footprint is growing significantly, as the volume and complexity of our electronics devices continues to expand. Various lifecycle analyses find the manufacturing of devices is by far the most carbon intensive phase of smartphones, accounting for nearly three quarters of total CO₂ emissions. Since 2007, roughly 968 TWh has been used to manufacture smartphones. That is almost as much electricity for one year's power for India, which used 973 TWh in 2014.

Smartphones have become increasingly energy efficient over the years, which has helped to decrease greenhouse gas (GHG) emissions of the use phase significantly. Despite these improvements, the manufacturing phase remains incredibly reliant on fossil fuels.

The vast majority of smartphone production—both for component manufacturing and assembly—occurs in Asia. China alone accounts for 57% of global telephone exports. In China, the energy mix used to power manufacturing plants comes from an electricity grid dominated by coal, at 67% a key factor driving the high carbon footprint of electronics devices, which in turn contributes to global warming.

While a few smartphone companies have begun to report GHG emissions associated with the manufacturing of their products, including from their suppliers (see table on page 9), Apple is the only major smartphone manufacturer who has committed to extend its commitment to be 100% renewably powered²⁴ to its product supply chain. Since making this commitment, Apple has signed two major contracts for renewable electricity in China, and two of its suppliers have also adopted their own commitment to become 100% renewably powered, and Foxconn has committed to deploy 400 MW of solar near its final assembly plant for Apple's iPhone production in Zhengzhou.²⁵



Carbon Emissions by Phase from A Circular Economy for Smart Devices, 2015.

THE COSTS OF A BROKEN MODEL

The current production and consumption model for most electronics remains inherently unsustainable, relying on finite materials, extracted and processed using chemically intensive processes and dirty energy to make short-lived products, designed for obsolescence. Economically speaking, it's also not very smart.

Consumer mindsets are shifting. While smartphone sales continue to grow each year, existing smartphone users are increasingly less impressed with only incremental innovations from one model to the next. Most users are satisfied with a smartphone that is "good enough" to meet their needs to communicate and would prefer a device that lasts longer over having to replace their device every one to two years. Based on a 2016 survey by Greenpeace East Asia of consumer habits around the world, more than half felt smartphone manufacturers were releasing too many new models each year. Additionally, more than 80% of respondents felt it was important for new phones to be easily repaired and designed to last.²⁶

Iln 2014, United Nations University estimated that roughly 42 million tons of e-waste was generated despite the materials therein being worth an estimated \$18.8 billion USD. Three million tons were generated from small IT, like smartphones, alone. Globally, e-waste volumes are predicted to rise to 48 million metric tons or more every year in 2017.²⁷ This is roughly equivalent the weight of 24 million cars, using an average weight of 2 tons per car. This represents a massive waste of resources and a challenge of safe collection and handling. In Asia, e-waste volumes have been estimated to increase by 63% since 2012, greatly outpacing population growth and the region's ability to handle this waste safely.²⁸

Researchers at the University of British Columbia in Canada have found ways to recover copper and some rare earth elements from certain types of e-waste in a way that is cost comparable and equal in quality to mined minerals.²⁹ This is just one of the thousands of projects around the world aimed at recovering valuable materials from electronics.³⁰



Human Costs

In addition to the tremendous amounts of materials and energy that go into making smartphones, the current business model is driving significant human impacts in the supply chain. For example, it has been reported that in the Congo small-scale cobalt miners dig deep underground without maps or safety equipment and risk asphyxiation or being trapped.31 In South Korea, more than 200 factory workers have made allegations that their life-threatening illnesses, including cancer, are a result of exposure to hazardous chemicals from working at semiconductor factories.³² Proving occupational illness in even the most developed countries can be an onerous process. This, coupled with the fact that many miners lack access to basic health care services, and many factory workers may not notice signs of illness until they have moved on to another factory, makes it difficult to quantify the direct human cost of electronics manufacturing on workers.

Additionally, manufacturing with dirty energy that contributes to climate change has impacts on human health and communities, beyond those people working along the electronics supply chain.

Below: This simplified electronics supply chain shows the linear nature of the current production model.



CONSUMER

INCINERATOR, LANDFILL OR DANGEROUS DISASSEMBLY

A NEW MODEL - CIRCULAR PRODUCTION

The obvious way to reduce the resource and energy impacts of raw materials extraction and manufacturing of smartphones is to use them as long as possible, to reuse components and parts, and then to reprocess the remaining materials for the manufacture of new products.

Many factors determine whether or not a gadget, and the materials it is comprised of, gets a longer life, but the most fundamental is the design of the product. Smartphones must be designed to be upgradeable—hardware must be upgradeable while software updates must lengthen, rather than shorten, a device's life. Design choices to extend

product life include 1) material selection, i.e. whether the plastic or metal is non-virgin and is suitable for clean recycling, 2) accessible components, so that devices can be easily repaired and later disassembled, 3) availability of software updates, repair manuals, and spare parts. Fairphone is one example that allows customers to replace and upgrade parts such as the screen or battery, without the need to replace the whole device.³³

		The Need	Action Steps
Reducing Materials	Circular Production	The current linear production model requires massive amounts of virgin inputs, the sourcing of which damages the environment, depletes finite resources, and endangers workers and communities.	Brands can reduce the need for virgin materials by using more recycled material inputs and reusing or refurbishing still-functional components.
		Hazardous substances in devices perpetuate a toxic cycle, creating massive amounts of hazardous waste that endangers recyclers and makes a closed-loop production model very challenging.	Brands need to phase out harmful substances in the design phase so that end-of-life handling can be safe and effective in closing the production loop cycles.
	Extending Product Life	The short life spans of smartphones exacerbate the toll these devices take on the planet's finite resources.	Brands need to design phones that are easy to repair and contain standard parts that can be replaced without the need to replace the whole device. Software updates should extend, or at minimum not end, older products' lifespans
Reducing Dirty Energy	Renewable Energy Manufacturing	Smartphone manufacturing is energy-intensive and occurs in countries largely reliant on non-renewable energy like coal.	Brands should require suppliers to report GHG emissions and set renewable energy and GHG reduction targets for its supply chain.

SMARTPHONE MANUFACTURER PROGRESS

Brand	Closed-Loop Production		Extending Product Life	Reducing GHG
	Eliminated 5 Priority Chemicals (1)	Use of Recycled Materials (2)	Easily Replaceable Battery (3)	Reports Product Supply Chain GHGs (4)
Acer	•	×	Not scored	~
Apple	~	•	(iPhone 7)	~
Asus	×	×	X (Zen 3)	×
Fairphone	•	×	(Fairphone 2)	~
Google	×	×	(Pixel XL)	×
Huawei	•	×	X (P9)	×
Lenovo	•	•	(Moto Z)	~
LGE	~	•	(LG G5)	~
Орро	×	×	X (R9m)	×
Samsung	~	6%	(Galaxy S7)	~
Sony Mobile	~	•	(Xperia Z5)	~
Vivo	×	×	(X7/X7 Plus)	×
Xiaomi	×	×	(ReMi Note3)	×

⁽¹⁾ Eliminating product chemicals makes recycling more simple and safe. Companies evaluated based on elimination of 5 priority substance groups in smartphones and smartphone accessories: 1) PVC, 2) Brominated flame retardants (BFRs), 3) Beryllium (Be) and compounds, 4) Antimony (Sb) and compounds, 5) Phthalates.

For more information on scores, please see Appendix B.

⁽²⁾ Companies evaluated based on use of recycled materials across product lines, and transparency in reporting % of total materials. Use of recycled paper in packaging excluded.

⁽³⁾ Ease of battery replacement used as proxy for ability to extend product life. Teardowns were completed by iFixit. Credit given to those models which batteries can be replaced with only standard tools.

⁽⁴⁾ Companies evaluated for public reporting of greenhouse gas emissions associated with the production of their products (Scopes 1, 2 and 3). Reporting could be through company's own website, or published through third party entities such as CDP.

INNOVATION?

Consumers are increasingly concerned about the social and environmental impacts of products they buy. They want reliable, sustainably-made products that last. Ultimately, smartphone manufacturers need to embrace a slow, clean, closed-loop production model, powered by renewable energy.

CLOSED-LOOP: Recycled Materials

This approach allows device manufacturers to continue to serve new and existing customers, by ensuring ongoing access to a reliable source of secondary materials, such as precious metals and rare earth elements. The long-term ambition for closed-loop product cycles should be for companies to make products manufactured using recycled materials with zero use of finite virgin materials, in particular materials from mining. Device manufacturers should also look toward modularity—harvesting and reusing particularly energy-intensive components.

SLOW REPLACEMENT: Repairable and Upgradeable

Slowing the production cycle means making phones that last longer, which allows the resource and energy drain of each device to be spread over time. Extending lifespans is about designing more durable products, capable of being easily and inexpensively repaired or upgraded. It's also about extending the lifespan of components, by harvesting parts from e-waste to reuse as spare parts or in new phones.

CLEANING THE LOOP: Eliminate Hazardous Chemicals

Cleaning smartphone production means eliminating hazardous chemicals from the product itself and manufacturing process. This protects consumers, worker health and safety, and enables safer recycling without perpetuating the toxic cycle.

RENEWABLE: 100% Renewable Energy Manufacturing

Many IT companies are already leading the charge for renewable energy adoption by powering their data centers and offices with renewable energy. It's time for brands to extend this commitment to the supply chain, ensuring their suppliers work to adopt renewable energy to power their operations.

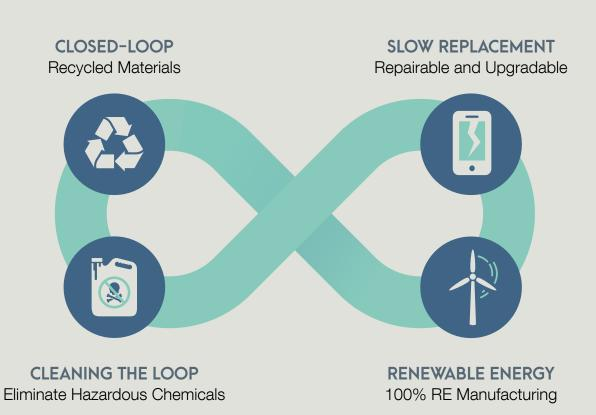
WHAT IS MEANINGFUL THE CHALLENGE FOR THE NEXT 10 YEARS

The smartphone is perhaps one of the best examples of human ingenuity of all time. However, the current production model is not one we would be proud to pass on to our grandchildren. With this report, we are challenging all electronics manufacturers to imagine a new way—a business model that in 10 years time will be unrecognizable compared to the current wasteful and harmful system.

Imagine if technology was our strongest tool for creating a healthy, vibrant and thriving planet. Imagine if together we could harness technological innovation to help us overcome the Earth's biggest challenges by sharing ideas and solutions across the world.

As IT companies have shown again and again, technology and creativity can be used as powerful forces to disrupt outdated business models. Leading IT companies can become the greatest advocates for a closed-loop production model and a renewably powered future. The brightest designers can create toxic-free gadgets to last, be repaired, and ultimately transformed into something new.

It's time for the industry to adopt meaningful innovation—a slow, clean, closed-loop production model, powered by renewable energy. Who is going to be the first to take up the challenge?



APPENDIX A

Smartphone Production

Year	Units (Millions)
2007	122
2008	139
2009	174
2010	305
2011	491
2012	725
2013	1020
2014	1300
2015	1432
2016	1470
Total	7.178 Billion

Sources: 2007 and 2008 figures from Gartner's worldwide smartphone market share reports. Other years from IDC's Worldwide Quarterly Mobile Phone Tracker.

APPENDIX B

Smartphone Manufacturer Progress Scoring

This table includes only electronics manufacturers that sell branded smartphones, and evaluates their smartphone product line as well as company-level policies. This is NOT an exhaustive evaluation of each company's sustainability performance, rather a look at emerging practices across the sector aimed at reducing material use and greenhouse gas emissions. Scoring is based on publicly available information.

Explanation of partial scores:

Chemical Elimination

- Acer: Some Acer phone models are free of PVC and BFRs, not accessories
- Fairphone: <u>Fairphone</u> avoids PVC, BFRs, and phthalates; no information about beryllium or antimony and their compounds.
- Huawei: In 2016, <u>Huawei</u> announced plans to restrict these substances. So far only Mate S and Mate 8 phones are free of these substances.
- Lenovo: Elimination of PVC and BFRs is not complete; the other substance groups are 'reportable'.

Recycled Materials

- Acer: Some <u>Acer products contain PCR plastic</u>, however, not reported as a % of total plastics used.
- Apple: Many Apple products contain PCR plastic; not reported as a % of total plastics used. Apple is prioritizing use of aluminium with high scrap content for some products.
- Lenovo: Lenovo reports overall use of PCR plastic by weight since 2005; not reported as a % of total plastics used. Lenovo is closing the plastic loop by sourcing some PCR plastic from end-of-life IT equipment.
- LGE: LGE reports total use of PCR plastic by weight in 2015; not reported as a % of total plastics used.
- Sony: Many Sony products contain some PCR plastic; not reported as a % of total plastics used.

CITATIONS

- 1 Pew Research Center, February, 2016, "Smartphone Ownership and Internet Usage Continues to Climb in Emerging Economies" http://www.pewglobal.org/2016/02/22/smartphone-ownership-and-internet-usage-continues-to-climb-in-emerging-economies/
- 2 Oeko-Institut e.V., November 2016, "Resource Efficiency in the ICT Sector" https://www.oeko.de/fileadmin/oekodoc/Resource_Efficiency_ICT_LV.pdf
- 3 Recon Analytics, February 2015, "2014 US Mobile Phone sales fall by 15% and handset replacement cycle lengthens to historic high" http://reconanalytics.com/2015/02/2014-us-mobile-phone-sales-fall-by-15-and-handset-replacement-cycle-lengthens-to-historic-high/
- 4 Gartner Newsroom, March 11 2009, "Gartner Says Worldwide Smartphone Sales Reached Its Lowest Growth Rate With 3.7 Per Cent Increase in Fourth Quarter of 2008" http://www.gartner.com/newsroom/id/910112
- 5 Ericsson Mobility Report, June 2015, http://www.ericsson.com/res/docs/2015/ericsson-mobility-report-june-2015.pdf
- 6 Pew Research Center, February, 2016, "Smartphone Ownership and Internet Usage Continues to Climb in Emerging Economies" http://www.pewglobal.org/2016/02/22/smartphone-ownership-and-internet-usage-continues-to-climb-in-emerging-economies/
- 7 Gartner and IDC. See Appendix A.
- 8 Strategy Analytics, December 2016, "Global Smartphone Sales by Replacement Sales vs. Sales to First Time Buyers by 88 Countries: 2013 – 2022" https://www.strategyanalytics.com/strategy-analytics/blogs/ smart-phones/2016/12/23/78-of-global-smartphones-will-be-sold-toreplacement-buyers-in-2017#.WKcjVJgrKqA
- 9 Recon Analytics, February 2015, "2014 US Mobile Phone sales fall by 15% and handset replacement cycle lengthens to historic high" http://reconanalytics.com/2015/02/2014-us-mobile-phone-sales-fall-by-15-and-handset-replacement-cycle-lengthens-to-historic-high/
- 10 Gartner and IDC. See Appendix A.
- 11 Eric D. Williams, Robert U. Ayers, and Miriam Heller, September 2002, "The 1.7 Kilogram Microchip: Energy and Material Use in the Production of Semiconductor Devices" https://www.ece.jhu.edu/~andreou/495/Bibliography/Processing/EnergyCosts/EnergyAndMaterialsUseInMicrochips_EST.pdf
- 12 Megan P. O'Connor, Julie B. Zimmerman, Paul T. Anastas, and Desiree L. Plata, October 2016, "A Strategy for Material Supply Chain Sustainability: Enabling a Circular Economy in the Electronics Industry through Green Engineering," published in ACS Sustainable Chem. Eng., 2016, 4 (11), pp 5879–5888 http://pubs.acs.org/doi/abs/10.1021/ acssuschemeng.6b01954
- 13 Oeko-Institut e.V., November 2016, "Resource Efficiency in the ICT Sector" https://www.oeko.de/fileadmin/oekodoc/Resource_Efficiency_ICT_LV.pdf
- 14 Geological Survey of Queensland, September 2014, "Indium opportunities in Queensland" https://www.dnrm.qld.gov.au/__data/assets/pdf_file/0019/238105/indium.pdf
- 15 Baldé, C.P., Wang, F., Kuehr, R., Huisman, J., United Nations University, 2015, "The Global E-waste Monitor – 2014" https://i.unu.edu/media/unu.edu/news/52624/UNU-1stGlobal-E-Waste-Monitor-2014-small.pdf
- 16 Labunska, I., Abdallah, M.A.-E., Eulaers, I., Covaci, A., Tao, F., Wang, M., Santillo, D., Johnston, P. & Harrad, S., Greenpeace Research Laboratories, November 2014, "Human dietary intake of organohalogen contaminants at e-waste recycling sites in Eastern China" http://www.greenpeace.to/greenpeace/?p=1835
- 17 US Consumer Product Safety Commission, September 2016, "Samsung Recalls Galaxy Note7 Smartphones Due to Serious Fire and Burn Hazards" https://www.cpsc.gov/Recalls/2016/samsung-recalls-galaxy-note7-smartphones
- 18 Paul Mozur, New York Times, Jan 22 2017, "Galaxy Note 7 Fires Caused

- by Battery and Design Flaws, Samsung Says" https://www.nytimes.com/2017/01/22/business/samsung-galaxy-note-7-battery-fires-report.html
- 19 Apple Environment Page, January 2017, http://www.apple.com/ environment
- 20 Smartphone data from: Nokia, Apple, Google, Sony, Samsung, Fairphone. Green Alliance, February 2015, "A Circular Economy for Smart Devices" http://www.green-alliance.org.uk/a_circular_economy_for_smart_devices. php
- 21 CIA World Fact Book, "Country Comparison Electricity Consumption" https://www.cia.gov/library/publications/the-world-factbook/rankorder/2233rank.html
- 22 Figure includes China and Hong Kong. ITC Trade Map, "Export List for Product 8517: Telephone sets, incl. telephones for cellular networks or for other wireless networks" http://www.trademap.org/Country_SelProduct_TS.aspx
- 23 Greenpeace USA, January 2017, "Clicking Clean: Who is Winning the Race to Build A Green Internet?" http://www.greenpeace.org/international/en/publications/Campaign-reports/Climate-Reports/clicking-clean-2017/
- 24 Apple, September 2016, "Apple joins RE100, announces supplier clean energy pledges" http://www.apple.com/newsroom/2016/09/apple-joins-re100-announces-supplier-clean-energy-pledges.html
- 25 Apple, October 2015, "Apple Launches New Clean Energy Programs in China To Promote Low-Carbon Manufacturing and Green Growth" http://www.apple.com/pr/library/2015/10/22Apple-Launches-New-Clean-Energy-Programs-in-China-To-Promote-Low-Carbon-Manufacturing-and-Green-Growth.html
- 26 Greenpeace East Asia, August 2016, What do people think about their mobile phones? http://www.greenpeace.org/international/Global/international/briefings/toxics/2016/Fact%20Sheet%20-%20Survey%20Summary.pdf
- 27 Baldé, C.P., Wang, F., Kuehr, R., Huisman, J., United Nations University, 2015, "The Global E-waste Monitor – 2014" https://i.unu.edu/media/unu.edu/news/52624/UNU-1stGlobal-E-Waste-Monitor-2014-small.pdf
- 28 Shunichi Honda, Deepali Sinha Khetriwal & Ruediger Kuehr, United Nations University, 2016, "Regional E-waste Monitor: East and Southeast Asia" http://ewastemonitor.info/pdf/Regional-E-Waste-Monitor.pdf
- 29 University of British Columbia, January 2017, "UBC's urban miners keep LEDs out of landfills" http://news.ubc.ca/2017/01/16/ubcs-urban-miners-keep-leds-out-of-landfills/
- 30 Ed White & Rohit Singh Gole, WIPO & Basel Convention Secretariat, 2013, "Patent Landscape Report on E-Waste Recycling Technologies" http://www.wipo.int/edocs/pubdocs/en/patents/948/wipo_pub_948_4.pdf
- 31 Todd C Frankel, The Washington Post, September 30 2016, "The Cobalt Pipeline" https://www.washingtonpost.com/graphics/business/batteries/congo-cobalt-mining-for-lithium-ion-battery/
- 32 Youkyung Less, AP, August 10, 2016, "2 words keep sick Samsung workers from data: trade secrets" http://bigstory.ap.org/article/0fa26d4e3 a5140239553274fddd9b983/2-%20words-keep-sick-samsung-workersdata-trade-secrets
- 33 Fairphone, June 16 2015, "The architecture of the Fairphone 2: Designing a competitive device that embodies our values" https://www.fairphone.com/en/2015/06/16/the-architecture-of-the-fairphone-2-designing-a-competitive-device-that-embodies-our-values/

Greenpeace is an independent global campaigning organisation that acts to change attitudes and behaviour, to protect and conserve the environment and to promote peace.



Published by Greenpeace Inc. 702 H Street, NW Suite 300

United States